QED FINANCIAL ASSOCIATES MANAGED PORTFOLIO SERVICE



QED FINANCIAL ASSOCIATES







QED FINANCIAL ASSOCIATES

INDEPENDENT FINANCIAL ADVISERS

EXPERIENCED

Our team has decades of experience

INDEPENDENT

We're not tied to any company so we can offer truly impartial advice

HONEST

We clearly explain your options whilst taking great care and consideration

PERSONAL

No financial situation is the same and we offer unique and tailored advice



QED FINANCIAL ASSOCIATES
 Independent Financial Advisers

Honest and independent investment advice.

Choosing a savings or investment vehicle can be daunting and confusing to say the least. At QED Financial Associates Ltd we aim to make this process easy and as simple as possible.





THE QED FINANCIAL ASSOCIATES MANAGED PORTFOLIO SERVICE IN PARTNERSHIP WITH QUILTER CHEVIOT

The QED Financial Associates Managed Portfolio Service (MPS) in partnership with Quilter Cheviot, is a model based discretionary management service investing exclusively in collective investments ("funds").

The service provides clients of QED Financial Associates with a straightforward, cost-effective way to benefit from Quilter Cheviot's investment expertise and resources. The service offers a broad range of strategies to choose from, each actively managed and designed to deliver a different investment objective. Operating within a defined risk framework, Quilter Cheviot's experienced investment and research teams seek to analyse markets, identify future trends and position the portfolios to best exploit them. At the same time, the service remains cognisant of controlling cost, with each portfolio strategy incorporating the minimum allocation to index-tracking funds agreed with QED Financial Associates.





THE QUILTER CHEVIOT EXECUTIVE TEAM



Andrew has over 25 years' experience in investment management having worked at Quilter Cheviot for his entire career, beginning at Quilter Goodison in 1994 as a Trainee Investment Manager. He worked his way up through the private client department before becoming joint head of the newly merged Quilter and Cheviot London front offices in late 2013. Prior to becoming Chief Executive Officer, Andrew served as Managing Director of Quilter Cheviot. Andrew is a Chartered Fellow of the Chartered Institute for Securities and Investments.



Nick's primary role is to help ensure Quilter Cheviot continues to grow by seeking out new opportunities to provide the services that our clients and supporting financial advisers want, whilst helping to ensure that we are "easy to do business with". He works with the Business Development, Managed Portfolio Service ("MPS") and Middle Office teams, whilst also sitting on the Executive Committee, supporting the Chief Executive. Nick joined Quilter Cheviot in August 2019, having previously spent 22 years at Brooks Macdonald Group Plc, ultimately serving as Managing Director of the Investment Management business and sitting on the Board.

ANDREW MCGLONE CHIEF EXECUTIVE OFFICER

NICK HOLMES MANAGING DIRECTOR INVESTMENT MANAGEMENT



Paul is a qualified chartered certified accountant with more than 20 years' experience as a finance professional working in the financial services sector. Paul was appointed Chief Financial & Operating Officer (CFO) in December 2019, having previously held the role of Head of Operations since 2013. He joined Quilter Cheviot in 2013 following the merger of Quilter & Co with Cheviot Asset Management, where he was one of the founding partners with responsibility for Finance, IT & Operations. Prior to that he worked in senior operational and finance roles at UBS Wealth Management and also Laing & Cruickshank Investment Management.



Michelle has over 30 years' financial services experience and has held several key commercial roles at Quilter including positions across international distribution, UK and international product development, and marketing. Prior to this role, Michelle was Chief Marketing Officer for Quilter and a member of Quilter plc Executive Committee. She has significant Board experience across advice, platform, asset management and wealth management.

PAUL BARNACLE CHIEF FINANCIAL OFFICER

MICHELLE ANDREWS MANAGING DIRECTOR ADVICE





QUILTER CHEVIOT INVESTMENT OVERSIGHT AND RESEARCH: KEY PERSONNEL



Duncan joined Quilter Cheviot from Barclays in 1987 and became chief investment officer with overall responsibility for the firm's investment strategy in 1998. He chairs our investment group and Asset Allocation Committee. He is an Associate of the Chartered Institute of Banking, and a Chartered Fellow of the Chartered Institute for Securities and Investment (Chartered FCSI).



Alan is responsible for global equity strategy. He chairs our UK and International Stock Selection Committees and sits on our Asset Allocation and Investment Funds Committees. Prior to Quilter Cheviot, Alan was a founding partner of Cheviot Asset Management, where he was chief investment officer. Previously he worked for Laing & Cruickshank Investment Management and Credit Suisse Asset Management as senior strategist. This followed on from a 12-year career as an institutional fund manager. Alan graduated with an honours degree in Economics from Heriot-Watt University.

DUNCAN GWYTHER CHIEF INVESTMENT OFFICER

ALAN MCINTOSH CHIEF INVESTMENT STRATEGIST



Chris is Head of Research at Quilter Cheviot with particular responsibility for the Equity Research team. Chris graduated with an Honours degree in Managerial Studies from Aston University in 1992. He completed a Master's degree in International Securities, Investment and Banking from the ICMA Centre, Reading University and began his career in the city. Before joining the company in 2008 Chris was an equity analyst at United Assurance and a fund manager at CCLA Investment Management and Guardian Royal Exchange. He has experience of managing investment portfolios for charities and pension funds. He is a CFA Charterholder.



Nick heads up the Investment Fund Research team at Quilter Cheviot, which has dual responsibilities for both Quilter Cheviot and Quilter Investors. The role of the team is to find best of breed collective investments to populate our clients' portfolios, and carry out on-going assessment on those in which we are currently invested. Nick spent the first 10 years of his career at Capital Group, the US asset manager, working as a quantitative analyst within the investment team. He subsequently spent 5 years at investment consultancy Stamford Associates within the Fund Research team.

NICK WOOD HEAD OF INVESTMENT FUND RESEARCH

CHRIS BECKETT HEAD OF RESEARCH





THE QUILTER CHEVIOT MANAGED PORTFOLIO SERVICE INVESTMENT TEAM

The Quilter Cheviot Managed Portfolio Service (MPS) team has a 20-year track record of delivering successful client outcomes, and a proud reputation for innovative partnerships with financial advisers.

The MPS team is based in Quilter Cheviot's Head Office and comprises a dedicated Investment Management capability that sits at the heart of the Quilter Cheviot investment process, as well as Platform & Services specialists focused on ensuring the smooth running of the infrastructure of our service.

"Whether your clients want to preserve or grow their wealth, our MPS strategies have been designed with you in mind. Find out how we go the extra mile to ensure you're supported at every stage of your investment journey."

Simon Doherty Head of Managed Portfolio Services







WHAT DOES THE MANAGED PORTFOLIO SERVICE PROVIDE?

Investment expertise

Access to Quilter Cheviot's investment expertise, providing a broad range of strategies and a choice of differing investment objectives.

Diversification

A whole-of-market approach to fund selection, underpinned by twelve investment fund research analysts and implemented by a well-resourced, experienced investment team.

Proven track record

Managed by Quilter Cheviot, who launched their ground-breaking MPS in 2001.

Twenty years later, the service enjoys a strong, demonstrable track record that stretches across a variety of real market conditions and multiple business cycles.

Ongoing information

Monthly factsheets, regular rebalancing and investment commentaries.

Flexibility

Ability to move between strategies should personal circumstances or risk appetite change.





QUILTER CHEVIOT'S INVESTMENT PHILOSOPHY



FORWARD LOOKING

Quilter Cheviot takes a long-term approach to building and preserving clients' wealth



ACTIVE MANAGERS

Having discretion over investment decisions gives the Quilter Cheviot MPS team the flexibility to take advantage of market changes



DIVERSIFIED PORTFOLIOS

Investing in uncorrelated asset classes allows Quilter Cheviot to spread risk and capitalise on opportunities



RESPONSIBLE INVESTORS

Quilter Cheviot is committed to its role as a steward of clients' assets

Quilter Cheviot is a firm believer in active investment management. Their investment process combines a top-down view, based largely on macro-economic inputs and market valuations, with bottom-up recommendations from their team of in-house analysts. Quilter Cheviot's team of 10 investment fund research analysts, who work closely with the MPS team, have an average of more than 14 years' industry experience. This level of experience enables the team to conduct in-depth due diligence effectively, challenging fund managers' decisions and investment rationale. In order to do this, the analysts must also keep abreast of the macroeconomic and geopolitical dynamics that drive financial markets

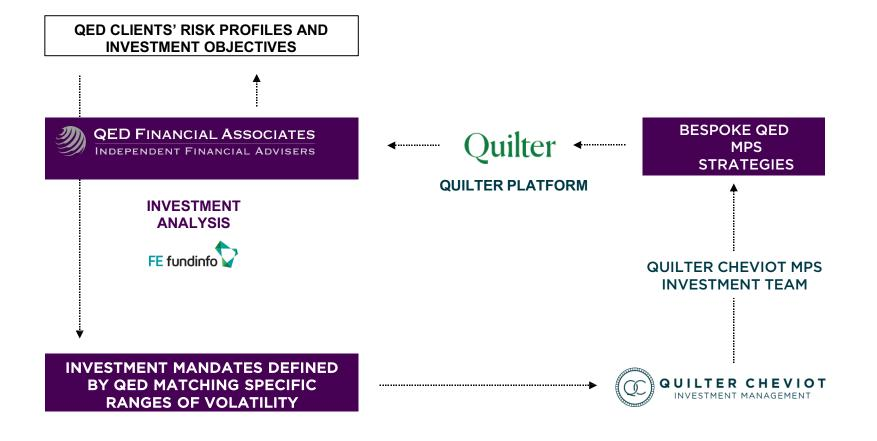




STRATEGY CONSTRUCTION AND RISK MAPPING

QED Financial Associates Limited, acting as agents for each of their clients, have entered into a Strategic Partnership with Quilter Cheviot whereby Quilter Cheviot provide bespoke versions of the Quilter Cheviot Managed Portfolio Service strategies matched to QED's investment risk profiles; each of which targets a specific range of volatility.

The QED MPS strategies are constructed to meet the risk profiles, volatility ranges and investment objectives confirmed by QED. The Quilter Cheviot MPS investment management team ensure the transactions undertaken and the investments used in each strategy are selected to meet those stated objectives.



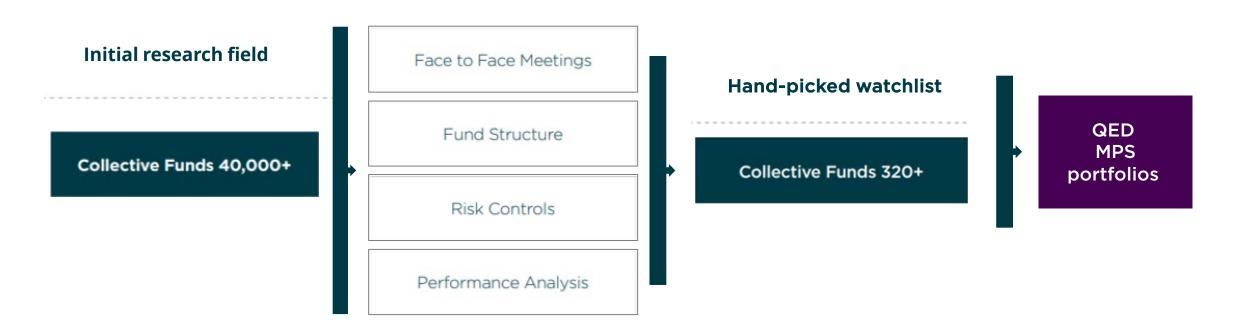




QUILTER CHEVIOT'S RESEARCH CAPABILITY

All of Quilter Cheviot's investment decisions are underpinned by research carried out by their in-house research team. The Fund Research Team is responsible for analysing third-party investments across all regions, sectors and asset classes. Analysts start with an investment universe, which they review and filter down to the monitored universe, split into the monitor and buy lists.

It is from this list that the assets that make up the QED portfolios are selected.







DIVERSIFICATION

The QED MPS Portfolios are fully diversified with the strategies invested across a range of geographies and asset classes.

Depending on the strategy risk and investment objectives the portfolios are invested in domestic and/or international equity funds, while also providing exposure to fixed interest funds, cash and/or money market funds.

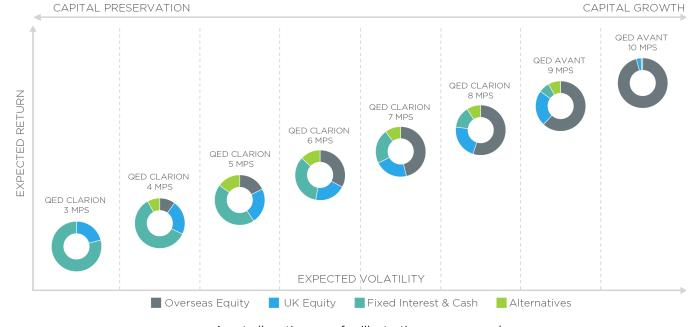
Equity exposure will provide the opportunity for capital and dividend income to grow over time. Fixed interest investments will help to provide stability of capital and a regular level of income.

There may also be exposure to exchange-traded products (ETPs) and funds investing into "alternatives" such as commercial property, private equity, commodities and absolute return strategies.

A minimum of 20% of the strategies will typically be allocated to index-tracking investments, helping the managers to keep down the costs of underlying investments.

AT A GLANCE: THE QED MPS STRATEGIES

The QED MPS strategies contain a blend of equities, bonds, commercial property and alternative investments – as well as an element of cash – designed to meet different objectives and risk profiles. The chart below shows the range of strategies and illustrative asset allocations for each.



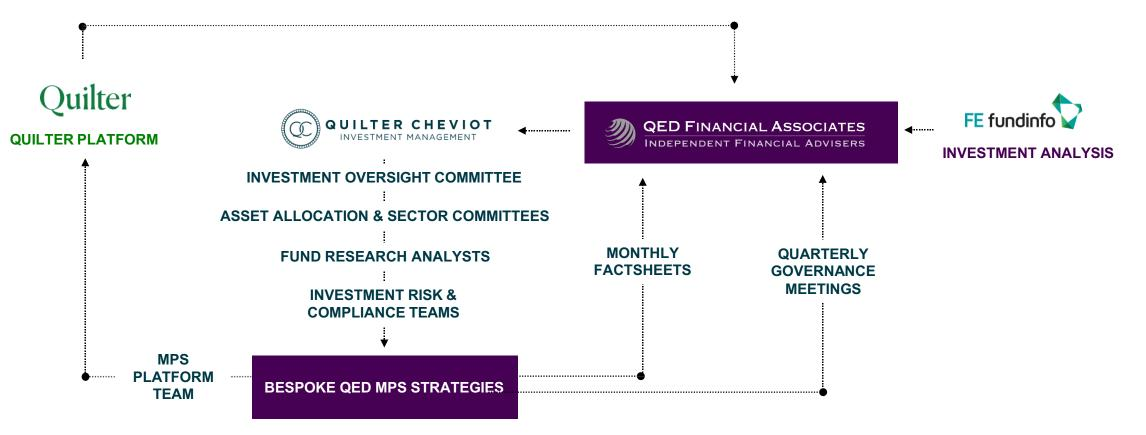
Asset allocations are for illustrative purposes only.





strategies matched to QFAL's investment risk profiles; each of which target a specif range of volatility.

QED AND QUILTER CHEVIOT OVERSIGHT AND INVESTMENT RISK MANAGEMENT







CLIENT RISK MAPPING TO QED MPS PORTFOLIOS

Clients using the QED MPS service from Quilter Cheviot (QC) complete the Quilter Platform Investment Risk Profiler.

Client responses to 13 questions are individually scored and then aggregated to calculate an overall risk score, from 1 (low) to 10 (high). This score is a measure of the client's willingness to accept investment risk.



Quilter

Individual Risk scores help to inform and assist QED in their decision as to which of the QED MPS strategies they recommend to each of their clients.

QED FINANCIAL ASSOCIATES

INDEPENDENT FINANCIAL ADVISERS

QED match individual investor scores to the QED MPS portfolio that is suitable for their individual ATR as determined by the Quilter Investment Risk Profiler.

Risk Profiler Score	QED MPS Strategies			
1	Not available			
2	Not available			
3	QED Clarion 3 MPS			
4	QED Clarion 4 MPS			
5	QED Clarion 5 MPS			
6	QED Clarion 6 MPS			
7	QED Clarion 7 MPS			
8	QED Clarion 8 MPS			
9	QED Avant 9 MPS			
10	QED Avant 10 MPS			

The QED MPS Portfolios are constructed and managed by Quilter Cheviot to meet the volatility and asset allocation boundaries set within the investment mandate as being suitable for each of their 10 risk scores. The QED MPS portfolios meet Quilter risk scores from 3 (lowest risk available from the service) to 10 (highest).







REPORTING - FACTSHEETS & QUARTERLY GOVERNANCE MEETINGS

Individual strategy factsheets are provided monthly directly to QED Financial Associates Limited.

QED Financial Associates QED Clarion 5 MPS Strate		rtfolio			QED Financial Associates Managed Portfolio QED Clarion 5 MPS Strategy	· 🥘	
OCTOBER 2021			QED FINANCIA		OCTOBER 2021	QED FINANCIAL ASSOCIATE	
with 1 being low risk and 10 high risk. The QED Clarion 5 MPS Strategy will typic exposure to fixed interest funds, cash and to grow over time. Fixed interest investme	cally invest around 30 / or money market fi ents will help to provi	% to 60% unds. Equ de stabilit ernatives"	ch targets a specific range of volatility. GED use a in domestic and / or international equity funds, w ty exposure will provide the opportunity for capit or capital and argular level of income. There or such as commercial property, private equity, com caled to index-tracking investments.	hile also providing al and dividend income ay also be exposure to	MARKET COMMENTARY Clicbal equity markiest saw some profit taking in September after new al time high even in the month following storing 02 corporate reads, energy costs increased concern that the spake in nitiation may prove last transfery that previously thought and could lead to central banks reasin interest rises some than expected.	in marked contrast to increasing concerns on inflation where a range e data has suprised on the upside and CPU is above the 2% target adopted by many central banks. While many price increases can be seen as transitory and the result of pandemic supply bottimends, others may be more pensistent as climate change and weather extremes creasent challenges for the outhal fond riban. The constant	
\bigcirc		09/2021 Weight 36.0% 21.9% 13.5% 10.0% 8.0% 2.5% 2.5% 2.5% 2.5% 2.5% 2.0% 1.4% 1.4% 1.0%	TOP PORTFOLIO HOLDINGS IShares UK Gillis, Al Stocks Indee BlassReak CAM Martanis Iscome BlassReak CAM Janus Henderson Absolute Return Honctake Hogak Kent Drivon Varguard FTSE UK Al State Holes Lonfratti K Gordh. Schröder Recovery HSEC American Indee	27.90% 8.00% 5.45% 4.50% 4.50% 4.50% 4.40% 3.30% 3.30% 3.30% 3.00%	Departe bring 7% over the month, global equales ended OI also by just in enables to bootstand international international international international enables to bootstand international international international international status of the	9 Incomp has become more is allowing and but the later up to product whether the second second second second second second second product second second second second second second second that are becomesting volcate but in others - second second second product second second second second second second second product second sec	
Due to regulatory rest will be shown once th 25% one-year track record	e strategy has		IShares North American Equity Index Allianz Index-Linked Gitt BMO Property Growth and Income Schroder ISF US Large Cae Vulcan Yolue Equity Hermes Unconstrained Credit PIMCO GIS Global Intr Grade Credit E-Hedged Royal London Stering Credit	2.70% 2.00% 2.00% 2.00% 1.80%	inflation problem than anticipated, the Bank of England Governor has sounded more hankingh and hinted that interest rates could rise before C is unwound.	about inflation	
ON Source: Quilter Cheviot, FE fundinfo. Mode GBP, gross of management fees but net o all income reinvested, actual returns may Past performance is not a reliable indicat The value of investments and the income well as up. You may not recover what yo	if underlying fund cos vary. tor of future perform a from them can go o	wn in its, with	JPM Emerging Markets CHAROES INFORMATION Annual Management Charge: Weighted Cost of Underlying Collective Fund Cost and drease data for the unskying host held within	he MPS Strategies is sourced	ABOUT QUILTER CHEVIOT Quilter Chevit has a hertage that can be traced back to 171. We are one of the UK's largest discretionary investment management (im- foculing on oronoling and managing bescale investment portfolios printer chevits, fuelds, collective and person investment portfolios printer chevits, fuelds, collective and person investment printer chevits, fuelds, collective and person investment model-back discretionary management service investing exclusively in collective investments, (fueld').	or SERVICE	
KEY FACTS Historic: Yield Launch Date	1.179 1.July 20		from Monogatis Where costs and dragans data for a hold with Monogating chart down with all and attention data Societics to a Monogating chart down and and and and and and and and "This expression". Stream of the societic for the societic data and the STRATEGY VOLATILITY TARGET GED Clarison 5	reasonable andeavours to to external third party actional Charges 9.56% - 11.27%	INVESTIGAT ADALACES Sector 2014 Sector 201	Restorement Action Veter Marcine V	
CED Claron 5 Due to re Mode Pertomene is shown in CEP, one of managem form outer Others If Leader is Content. All synces HIPOPTAT INFORMATION Parts performance in not a reliable indicato may not recover what you invest. Data provided by FE fund nick. Quitter Chevi	YEARS 5 YEARS eguidatory restrictions net fees but ret of underlye s 10 September 202 er of future returns. Th sot (30 September 202	data will I goolective f e value of (1).	Name Sale from 41 Cashini Branes Harana Harana Yang Alam (1944) 10 Yang Harana Yang Alam (1944) 10 Yang Harana Katala (1944) 10 Yang Haranaa Haranaa Harana Harana Harana Harana Harana Harana Harana Harana Harana Harana Harana Harana Harana Harana	NR TO I YEAR TO 9/2020 30/09/2021 eccord	A SOCIATES from them, can guarantee of far guarantee of f	remember that the value of investment, and the income of down as well as up and that part performance is no performance is no performance in the performance is no performance in the performance is a sub- entities of the performance is a sub- entities of the performance is a sub- ortaget and performance is a sub- antities of the performance is a sub- entities of the performance is a sub- antities of the performance is a sub- stantise of the performance is a sub- ortaget of the performance is a sub- stantise of the performance is a sub- stantise of the performance is a sub- performance is a sub- ties of the performance is a sub- stantise of the performance is a sub- mance in performance is a sub- mance in performance is a sub- stantise of the performance is a sub- text of the performance is a sub- text of the performance is a sub- text of the performance is	

Quarterly Governance Meetings

Quilter Cheviot MPS Investment Management Team report to the Directors of QED Financial Associates Limited on a quarterly basis.

Quarterly Governance Meeting Agenda

- Funds under management for each QED strategy
- Returns for the range of QED Strategies
- Strategy Performance Overview
- Individual Strategy Performance
- Individual Strategy holdings and asset allocation detail
- Confirmation of investment costs and charges
- Ongoing review of strategy risks against QED mandates





QED MPS STRATEGIES TOTAL INVESTMENT COSTS

The summary below takes into account Quilter Cheviot's annual management charge (AMC) and the weighted cost of the underlying collective funds held within each strategy. These figures do not take into account the QED adviser charge for their services and associated platform and wrapper fees or charges that may be applied by the Quilter Platform.

Strategy	Quilter Cheviot AMC %	Weighted Cost of Underlying Collective Funds %	Total %
QED Avant 10 MPS	O.17%	O.45%	0.62%
QED Avant 9 MPS	O.17%	0.54%	0.71%
QED Clarion 8 MPS	O.17%	0.55%	0.72%
QED Clarion 7 MPS	O.17%	0.54%	0.71%
QED Clarion 6 MPS	O.17%	0.54%	0.71%
QED Clarion 5 MPS	O.17%	O.51%	0.68%
QED Clarion 4 MPS	O.17%	0.52%	0.69%
QED Clarion 3 MPS	O.17%	0.46%	0.63%

Sources: MorningStar and Quilter Cheviot All figures correct to 30/09/2022

Costs and charges data for the underlying funds held within the MPS Strategies is sourced from Morningstar. Where costs and charges data for a fund is not available from Morningstar, Quilter Cheviot will use alternate data sources or reasonable endeavours to estimate this figure. The Weighted Cost of Underlying Collective Funds figure represents the estimated cost of additional charges paid to external third party collective fund managers. This will include the OCF and Transactional Charges.

Please also note that a direct cost comparison between an MPS Strategy and a fund may not be a reliable indicator. Although Quilter Cheviot does not apply transaction charges when undertaking the rebalancing of strategy holdings, there may be external costs incurred when switching between funds.





uilter

PLATFORM CUSTODIAN AND BANKING

The Platform Custodian is Quilter Investment Platform Limited

PLATFORM FINANCIAL STRENGTH

- Assets under management: £70.7 billion (as at 30 March 2022)
- Gross sales: £9 billion (as at 31 December 2021)
- Net Client Cash Flow: £3.5 billion (as at 31 December 2021)
- Whilst credit/financial strength ratings may not reflect the potential impact of all risks related to a firm, independent financial services research firm, AKG, has awarded a financial strength rating of B+ ('Very strong') to Quilter Life & Pensions Limited and Quilter Investment Platform Limited as at 8 February 2022.
- Quilter Life & Pensions Limited is well capitalised with a solvency II ratio of 154% as at 31 December 2021. This means it operates with sufficient capital and liquidity resources to meet regulatory requirements, together with a capital buffer to help protect against unexpected adverse events.

SECURITY OF CLIENT ASSETS

- Investor's money and assets are segregated and ring-fenced from Quilter Investment Platform Limited's own money and assets
- Quilter Investment Platform Limited and the asset managers clients are invested with provide extensive financial reports to the regulators, so that they can be assured there are enough assets to meet liabilities
- If all other protection fails, investors may be additionally protected by the Financial Services Compensation Scheme (FSCS).
- To see in detail the protections operated by the Quilter Platform for investors please go to:

20339 protecting-your-money.pdf (quilter.com)





QED Financial Associates is authorised and regulated by the Financial Conduct Authority. The guidance and/or advice contained within the website is subject to the UK regulatory regime and is therefore primarily targeted at customers in the UK. We are entered on the Financial Services Register No 587216 at http://www.fca.org.uk. The Financial Conduct Authority does not regulate some aspects of buy to let mortgages and commercial finance. Full details of the Financial Ombudsman Service can be found on its website at http://www.financialombudsman.org.uk.

Quilter Cheviot and Quilter Cheviot Investment Management are trading names of Quilter Cheviot Limited. Quilter Cheviot Limited is registered in England with number 01923571, registered office at Senator House, 85 Queen Victoria Street, London, EC4V 4AB. Quilter Cheviot Limited is a member of the London Stock Exchange and authorised and regulated by the UK Financial Conduct Authority.

Quilter is the trading name of Quilter Investment Platform Limited which provides an Individual Savings Account (ISA), Junior ISA (JISA) and Collective Investment Account (CIA) and Quilter Life & Pensions Limited which provides a Collective Retirement Account (CRA) and Collective Investment Bond (CIB). Quilter Investment Platform Limited and Quilter Life & Pensions Limited are registered in England and Wales under numbers 1680071 and 4163431 respectively. Registered Office at Senator House, 85 Queen Victoria Street, London, EC4V 4AB, United Kingdom. Quilter Investment Platform Limited is authorised and regulated by the Financial Conduct Authority. Quilter Life & Pensions Limited is authorised by the Prudential Regulation Authority and regulated by the Financial Conduct Authority and the Prudential Regulation Authority. Their Financial Services register numbers are 165359 and 207977 respectively. VAT number 386 1301 59